

Features

- Extremely high speed performance
- Blocks high voltages and currents
- Two TBU[®] protectors in one small package
- Simple, superior circuit protection
- Minimal PCB area
- RoHS compliant*, UL Recognized SV*

P850-G Series Dual TBU® High-Speed Protectors

Bourns[®] Model P850-G Series TBU[®] HSPs are not recommended for POTS applications. This series is suited for applications requiring a dual bidirectional device where 50 ohms of series resistance is acceptable. For new SLIC applications, we recommend that customers evaluate our <u>TBU-PL Series</u>.

Transient Blocking Units - TBU[®] Devices

Bourns[®] Model P850-G TBU[®] products are dual high-speed bidirectional protection components, constructed using MOSFET semiconductor technology, designed to protect against faults caused by short circuits, AC power cross, induction and lightning surges.

The TBU® high speed protector, triggering as a function of the MOSFET, blocks surges and provides an effective barrier behind which sensitive electronics are not exposed to large voltages or currents during surge events. The TBU® device is provided in a surface mount DFN package and meets industry standard requirements such as RoHS and Pb Free solder reflow profiles.

Additional Information

Click these links for more information:



Agency Approval

Description					
UL	File Number: E315805				

Industry Standards

	Model	
Telcordia	GR-1089	
ITU-T	K.20, K.20E, K.21, K.2	P850-G

Absolute Maximum Ratings (T_{amb} = 25 °C)

Symbol	Parameter	Value	Unit
V _{imp}	Maximum protection voltage for impulse faults with rise time $\ge 1 \ \mu$ sec	850	V
V _{rms}	Maximum protection voltage for continuous V _{rms} faults	425	V
Т _{ор}	Operating temperature range	-40 to +85	°C
T _{stg}	Storage temperature range	-65 to +150	°C

Electrical Characteristics (T_{amb} = 25 °C)

Symbol	Parameter	Model	Min.	Тур.	Max.	Unit
I _{op}	Maximum current through the device that will not cause current blocking	P850-G120-WH P850-G200-WH			100 200	mA
I _{trigger}	Typical current for the device to go from normal operating state to protected state	P850-G120-WH P850-G200-WH		150 275		mA
l _{out}	Maximum current through the device	P850-G120-WH P850-G200-WH			200 400	mA
R _{device}	Series resistance of the TBU® device			50	55	Ω
R _{bal}	Line-to line series resistance difference between two TBU® of	devices			2	Ω
t _{block}	Maximum time for the device to go from normal operating st to protected state			1	μs	
I _{quiescent}	Current through the triggered TBU® device with 50 Vdc circu		0.7		mA	
V _{reset}	Voltage below which the triggered TBU [®] device will transition normal operating state		22		V	



WARNING Cancer and Reproductive Harm - <u>www.P65Warnings.ca.gov</u>

The P-G series TBU® devices are bidirectional; specifications are valid in both directions.

*RoHS Directive 2015/863, Mar 31, 2015 and Annex.

Specifications are subject to change without notice.

Users should verify actual device performance in their specific applications.

The products described herein and this document are subject to specific legal disclaimers as set forth on the last page of this document, and at www.bourns.com/docs/legal/disclaimer.pdf.

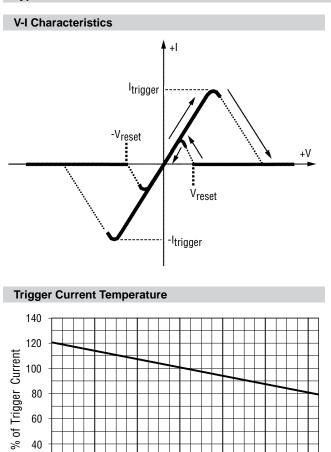
Sensor protection

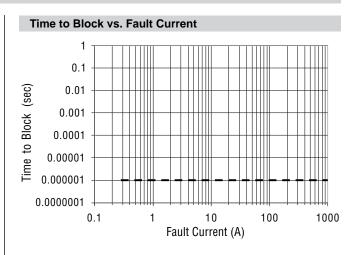
Signal line protection

P850-G Series Dual TBU® High-Speed Protectors

BOURNS

Typical Performance Characteristics





Specifications are subject to change without notice.

-20

0

20

Temperature (°C)

40

60

80

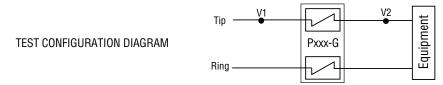
40 20 -40

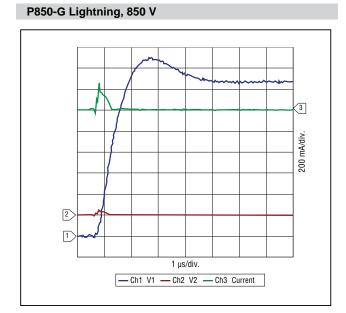
Users should verify actual device performance in their specific applications. The products described herein and this document are subject to specific legal disclaimers as set forth on the last page of this document, and at <u>www.bourns.com/docs/legal/disclaimer.pdf</u>.

BOURNS

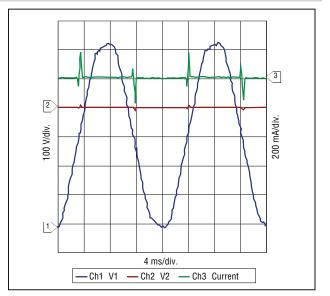
Operational Characteristics

The graphs below demonstrate the operational characteristics of the TBU[®] device. For each graph the fault voltage, protected side voltage, and current is presented.





P850-G Power Fault, 230 Vrms, 25 A



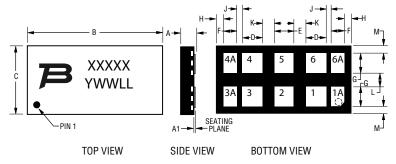
Specifications are subject to change without notice.

Users should verify actual device performance in their specific applications.

The products described herein and this document are subject to specific legal disclaimers as set forth on the last page of this document, and at www.bourns.com/docs/legal/disclaimer.pdf.

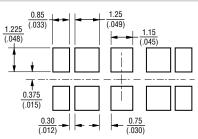
Bourns

Product Dimensions



Pads 1A and 1 are internally connected; the same for pads 3A with 3, 4A with 4, and 6A with 6. This allows for one PCB layout to accommodate the Model P850.

Recommended Pad Layout



Pad Designation								
Pad #	Apply	Pad #	Apply					
1A	Tip In	4A	Ring Out					
1	Tip In	4	Ring Out					
2	NC	5	NC					
3	Tip Out	6	Ring In					
ЗA	Tip Out	6A	Ring In					

NC = Solder to PCB; do not make electrical connection, do not connect to ground.

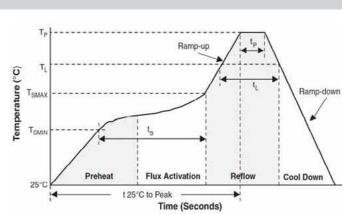
TBU[®] devices have matte-tin termination finish. Suggested layout should use non-solder mask define (NSMD). Recommended stencil thickness is 0.10-0.12 mm (.004-.005 in.) with stencil opening size 0.025 mm (.0010 in.) less than the device pad size. As when heat sinking any power device, it is recommended that, wherever possible, extra PCB copper area is allowed. For minimum parasitic capacitance, do not allow any signal, ground or power signals beneath any of the pads of the device.

Thermal Resistances

		-		
Part #	Symbol	Parameter	Value	Unit
		Junction to leads (package)	119	°C/W
P850-G Rth(j-a)	Junction to leads (per TBU [®] device)	215	°C/W	

Reflow Profile

Profile Feature	Pb-Free Assembly
Average Ramp-Up Rate (T_{smax} to T_p)	3 °C/sec. max.
Preheat - Temperature Min. (T _{smin}) - Temperature Max. (T _{smax}) - Time (t _{smin} to t _{smax})	150 °C 200 °C 60-180 sec.
Time maintained above: - Temperature (T _L) - Time (t _L)	217 °C 60-150 sec.
Peak/Classification Temperature (Tp)	260 °C
Time within 5 °C of Actual Peak Temp. (tp)	20-40 sec.
Ramp-Down Rate	6 °C/sec. max.
Time 25 °C to Peak Temperature	8 min. max.



Specifications are subject to change without notice.

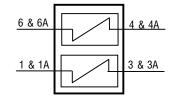
Users should verify actual device performance in their specific applications.

The products described herein and this document are subject to specific legal disclaimers as set forth on the last page of this document, and at www.bourns.com/docs/legal/disclaimer.pdf.

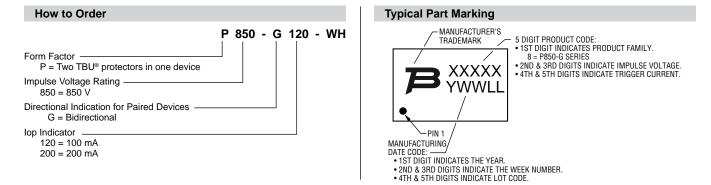
Dim.		P850-G	
Dim.	Min.	Тур.	Max.
А	<u>0.80</u>	<u>0.90</u>	<u>1.00</u>
	(.031)	(.035)	(.039)
A1 $\frac{0.00}{(.000)}$		0.025 (.001)	<u>0.05</u> (.002)
в	<u>8.15</u>	8.25	<u>8.35</u>
	(.321)	(.325)	(.329)
С	<u>3.90</u>	<u>4.00</u>	<u>4.10</u>
	(0.154)	(0.157)	(0.161)
D	<u>1.15</u>	<u>1.25</u>	<u>1.35</u>
	(.045)	(.049)	(.053)
E <u>1.05</u>		<u>1.15</u>	<u>1.25</u>
(.041)		(.045)	(.049)
F	<u>0.725</u>	<u>0.825</u>	<u>0.925</u>
	(.029)	(.032)	(.036)
G	<u>1.10</u>	<u>1.20</u>	<u>1.30</u>
	(.043)	(.047)	(.051)
н	0.375	<u>0.425</u>	<u>0.475</u>
	(.015)	(.017)	(.019)
J	<u>0.25</u>	<u>0.30</u>	<u>0.35</u>
	(.010)	(.012)	(.014)
к	<u>0.70</u>	<u>0.75</u>	<u>0.80</u>
	(.028)	(.030)	(.031)
L <u>0.70</u>		<u>0.75</u>	<u>0.80</u>
(.028)		(.030)	(.031)
м	<u>0.375</u>	<u>0.425</u>	<u>0.475</u>
	(.015)	(.017)	(.018)

DIMENSIONS: (INCHES)

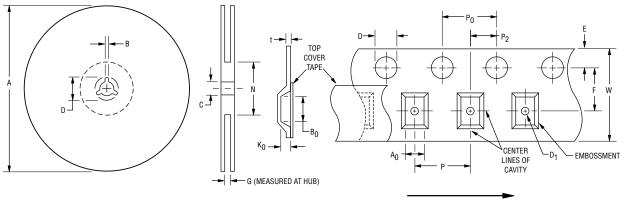
Block Diagram



BOURN



Packaging Specifications (per EIA468-B)



USER DIRECTION OF FEED QUANTITY: 3000 PIECES PER REEL

Α		В		C		E	כ	G	N
Min.	Max.	Min.	Max.	Min.	Max.	Min.	Max.	Ref.	Ref.
<u>326</u> (12.835)	<u>330.25</u> (13.002)	<u>1.5</u> (.059)	<u>2.5</u> (.098)	<u>12.8</u> (.504)	<u>13.5</u> (.531)	<u>20.2</u> (.795)	_	<u>16.5</u> (.650)	<u>102</u> (4.016)

A	0	В	0	[כ	C	91	E			-
Min.	Max.	Min.	Max.	Min.	Max.	Min.	Max.	Min.	Max.	Min.	Max.
<u>4.2</u> (.165)	<u>4.4</u> (.173)	<u>8.45</u> (.333)	<u>8.65</u> (.341)	<u>1.5</u> (.059)	<u>1.6</u> (.063)	<u>1.5</u> (.059)	_	<u>1.65</u> (.065)	<u>1.85</u> (.073)	<u>7.4</u> (.291)	<u>7.6</u> (.299)
K	0	F	2	P	0	P	2	1	t	V	V
Min.	Max.	Min.	Max.	Min.	Max.	Min.	Max.	Min.	Max.	Min.	Max.
<u>1.1</u> (.043)	<u>1.3</u> (.051)	<u>7.9</u> (.311)	<u>8.1</u> (.319)	<u>3.9</u> (.159)	<u>4.1</u> (.161)	<u>1.9</u> (.075)	<u>2.1</u> (.083)	<u>0.25</u> (.010)	<u>0.35</u> (.014)	<u>15.7</u> (.618)	<u>16.3</u> (.642)

MM DIMENSIONS:

(INCHES)

Specifications are subject to change without notice.

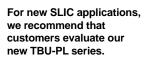
Users should verify actual device performance in their specific applications.

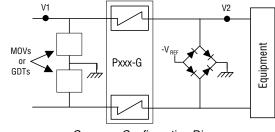
The products described herein and this document are subject to specific legal disclaimers as set forth on the last page of this document, and at www.bourns.com/docs/legal/disclaimer.pdf.

BOURNS

Reference Designs

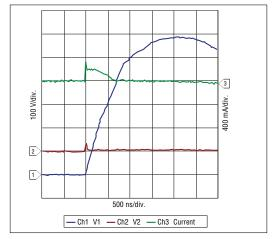
A cost-effective protection solution combines the Bourns[®] TBU[®] protection device with a pair of MOVs or Bourns[®] GDTs and a diode bridge. The diagram below illustrates a common configuration of these components. The graphs to the right demonstrate the operational characteristics of the circuit.





Common Configuration Diagram

P850-G Configuration (ITU-T K.20, K.21, K.20E, K.21E, K.45)								
Product	Qty.	Part Number	Source					
TBU [®] Device	1	P850-G120-WH	Bourns, Inc.					
MOV	2	MOV-10D361K	Bourns, Inc.					
Diode bridge	2	GSD2004S-V MMBD2004S	Vishay Diodes Inc.					



P850-G Solution: 4000 V Lightning 10/700 µsec, 100 A

BOURNS

Asia-Pacific: Tel: +886-2 2562-4117 • Email: asiacus@bourns.com EMEA: Tel: +36 88 885 877 • Email: eurocus@bourns.com The Americas: Tel: +1-951 781-5500 • Email: americus@bourns.com www.bourns.com

REV. 09/15

"TBU" is a registered trademark of Bourns, Inc. in the United States and other countries. Specifications are subject to change without notice. Users should verify actual device performance in their specific applications. The products described herein and this document are subject to specific legal disclaimers as set forth on the last page of this document, and at <u>www.bourns.com/docs/legal/disclaimer.pdf</u>.

Legal Disclaimer Notice

This legal disclaimer applies to purchasers and users of Bourns[®] products manufactured by or on behalf of Bourns, Inc. and its affiliates (collectively, "Bourns").

Unless otherwise expressly indicated in writing, Bourns[®] products and data sheets relating thereto are subject to change without notice. Users should check for and obtain the latest relevant information and verify that such information is current and complete before placing orders for Bourns[®] products.

The characteristics and parameters of a Bourns[®] product set forth in its data sheet are based on laboratory conditions, and statements regarding the suitability of products for certain types of applications are based on Bourns' knowledge of typical requirements in generic applications. The characteristics and parameters of a Bourns[®] product in a user application may vary from the data sheet characteristics and parameters due to (i) the combination of the Bourns[®] product with other components in the user's application, or (ii) the environment of the user application itself. The characteristics and parameters of a Bourns[®] product also can and do vary in different applications and actual performance may vary over time. Users should always verify the actual performance of the Bourns[®] product in their specific devices and applications, and make their own independent judgments regarding the amount of additional test margin to design into their device or application to compensate for differences between laboratory and real world conditions.

Unless Bourns has explicitly designated an individual Bourns[®] product as meeting the requirements of a particular industry standard (e.g., ISO/TS 16949) or a particular qualification (e.g., UL listed or recognized), Bourns is not responsible for any failure of an individual Bourns[®] product to meet the requirements of such industry standard or particular qualification. Users of Bourns[®] products are responsible for ensuring compliance with safety-related requirements and standards applicable to their devices or applications.

Bourns[®] products are not recommended, authorized or intended for use in nuclear, lifesaving, life-critical or life-sustaining applications, nor in any other applications where failure or malfunction may result in personal injury, death, or severe property or environmental damage. Unless expressly and specifically approved in writing by two authorized Bourns representatives on a case-by-case basis, use of any Bourns[®] products in such unauthorized applications might not be safe and thus is at the user's sole risk. Life-critical applications include devices identified by the U.S. Food and Drug Administration as Class III devices and generally equivalent classifications outside of the United States.

Bourns expressly identifies those Bourns[®] standard products that are suitable for use in automotive applications on such products' data sheets in the section entitled "Applications." Unless expressly and specifically approved in writing by two authorized Bourns representatives on a case-by-case basis, use of any other Bourns[®] standard products in an automotive application might not be safe and thus is not recommended, authorized or intended and is at the user's sole risk. If Bourns expressly identifies a sub-category of automotive application in the data sheet for its standard products (such as infotainment or lighting), such identification means that Bourns has reviewed its standard product and has determined that if such Bourns[®] standard product is considered for potential use in automotive applications, it should only be used in such sub-category of automotive applications. Any reference to Bourns[®] standard product in the data sheet as compliant with the AEC-Q standard or "automotive grade" does not by itself mean that Bourns has approved such product for use in an automotive application.

Bourns[®] standard products are not tested to comply with United States Federal Aviation Administration standards generally or any other generally equivalent governmental organization standard applicable to products designed or manufactured for use in aircraft or space applications. Bourns expressly identifies Bourns[®] standard products that are suitable for use in aircraft or space applications on such products' data sheets in the section entitled "Applications." Unless expressly and specifically approved in writing by two authorized Bourns representatives on a case-by-case basis, use of any other Bourns[®] standard product in an aircraft or space application might not be safe and thus is not recommended, authorized or intended and is at the user's sole risk.

The use and level of testing applicable to Bourns[®] custom products shall be negotiated on a case-by-case basis by Bourns and the user for which such Bourns[®] custom products are specially designed. Absent a written agreement between Bourns and the user regarding the use and level of such testing, the above provisions applicable to Bourns[®] standard products shall also apply to such Bourns[®] custom products.

Users shall not sell, transfer, export or re-export any Bourns[®] products or technology for use in activities which involve the design, development, production, use or stockpiling of nuclear, chemical or biological weapons or missiles, nor shall they use Bourns[®] products or technology in any facility which engages in activities relating to such devices. The foregoing restrictions apply to all uses and applications that violate national or international prohibitions, including embargos or international regulations. Further, Bourns[®] products and Bourns technology and technical data may not under any circumstance be exported or re-exported to countries subject to international sanctions or embargoes. Bourns[®] products may not, without prior authorization from Bourns and/or the U.S. Government, be resold, transferred, or re-exported to any party not eligible to receive U.S. commodities, software, and technical data.

To the maximum extent permitted by applicable law, Bourns disclaims (i) any and all liability for special, punitive, consequential, incidental or indirect damages or lost revenues or lost profits, and (ii) any and all implied warranties, including implied warranties of fitness for particular purpose, non-infringement and merchantability.

For your convenience, copies of this Legal Disclaimer Notice with German, Spanish, Japanese, Traditional Chinese and Simplified Chinese bilingual versions are available at:

Web Page: <u>http://www.bourns.com/legal/disclaimers-terms-and-policies</u> PDF: http://www.bourns.com/docs/Legal/disclaimer.pdf